



ELITEPRODUCT DATA SPECIFICATION



Elite Chair - 4 Leg Timber

Description		
DIMENSIONS	Without Arms Overall Dimensions: 520mmW x 630mmD x 810mmH Seat Height: 450mm	With Arms Overall Dimensions: 610mmW x 630mmD x 810mmH Seat Height: 450mm
MATERIALS & CONSTRUCTION	The shell is constructed steel frame, injected with foam, and finished in high-quality upholstery The frame is constructed from solid timber	
ADJUSTMENT	N/A	
FEATURES	Suitable for various spaces like breakout room, library, offices, classrooms and more High-quality upholstery enhances durability and adds a luxurious touch Variety of shell upholstery colours for a sophisticated look Meticulously crafted solid timber frame combines sturdiness with natural elegance; optional armrests available Foam-injected seat and back ensure exceptional comfort even during extended use The 4-leg timber design ensures stability, promoting a secure and reliable seating experience	
WARRANTY	10 Years	
LEAD TIME	98 Days	
FINISH	Shell Upholstery Colour OTE Sunday Fabric Range OTE Vico Fabric Range DVB Fabric Range DTTM Series DR51602 Series DA Series PU Leather Range Frame Finish Ash Wood	
CUSTOMISABLE	N/A	
ACCESSORIES	N/A	
CERTIFICATION	N/A	

Due to constant innovation, products may be subject to design and specification changes without notice. Copyright © 2023

Phone: 1300 300 369 Email: info@abaxkf.com.au **EDUCATION, LIBRARY** & OFFICE FURNITURE

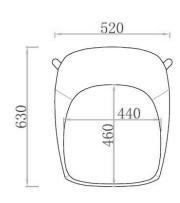
Web: ABN: abaxkf.com.au 79 064 734 505

Drawings

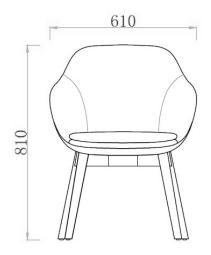
Without Arms



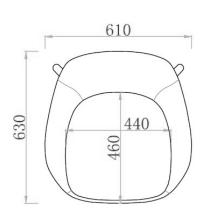




With Arms







Due to constant innovation, products may be subject to design and specification changes without notice. Copyright © 2023